

Price List

Finishes

Grab bars

WE Signal white

DD Graphite

N2 Polished stainless steel

Custom Grab bars

E1 Black nickel

E2 Pink gold

E3 Satin gold

E4 Satin pink gold

E5 Satin black nickel

E6 Satin dark bronze

E7 Satin bronze nickel

Accessories for grab bars

C2 Matt passivated stainless steel

Shelves and hangers

W₃ Alpine white

- Francisco - Constantino

L8 Iroko

Removable seats and container

WE Signal white

DD Graphite

BB Arctic sky

BF Dark arctic sky

Cabinet

WL Silk white

DL Carrara grey

Ceramic toilets and sinks

GLOSSY FINISHES

o1 Glossy white

o8 Glossy black

13 Glossy petrol

MATT FINISHES

11 Matt white

o3 Matt grey

23 Matt black

Acrylic stone wahsbasin

W₃ Alpine white

Sink frames

WE Signal white

DD Graphite

BB Arctic sky

Sanitary module

MATT FINISHES

W₃ Alpine white

GLOSSY FINISHES

DA Black lavic

2

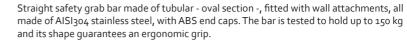


The new bathroom's concept: safety, beauty and technology

A complete and adaptable collection for an enjoyable and safe bathroom environment, where self-care can be carried out naturally and serenely. This is OMNIA, a system that allows the design and arrangement of every area of the bathroom through innovative and functional solutions. Variously accessorized safety bars, shower seats, storage cabinets, washbasins, toilet pans, mirrors with integrated systems for air sanitization and requests for help... a blend of safety, aesthetics and technology designed to enhance the comfort and well-being in a discreet and intimate space such as the bathroom and beyond. **OMNIA makes beautiful what must be safe**.







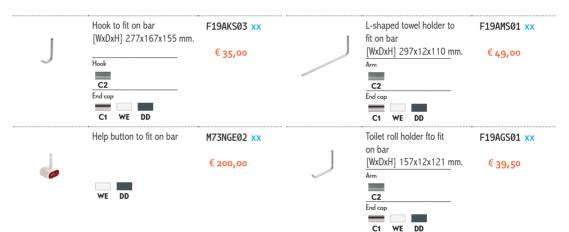
- AISI 304 stainless steel tubular body, 1.5 mm thick
- 150 kg vertical load capacity
- Ergonomic grip
- Wall mounting with stainless steel parallelepiped, in the same finish as the bar
- Designed for integration with accessories
- ABS end caps, in the same finish as the bar

• External finish with mechanical grinding, electrochemical treatment or epoxy-polyester powder

Colours and finishes

	WE DD N2			
Code	Dimensions [AxBxC] mm.	[A1] mm.	Net weight	Price €
Finishes WE, DD				
G19UAS01 xx	376x63x40	305	1,23 kg.	181,29
G19UAS02 xx	478x63x40	406	1,35 kg.	189,40
Finishes N2				
G19UAS01 xx	376x63x40	305	1,23 kg.	177,24
G19UAS02 xx	478x63x40	406	1,35 kg.	183,18

Special finishes available on request



Straight safety grab bar made of tubular - oval section -, fitted with wall attachments, all made of AISI304 stainless steel, with ABS end caps. The bar is tested to hold up to 150 kg and its shape guarantees an ergonomic grip.



• AISI 304 stainless steel tubular body, 1.5 mm thick

- 150 kg vertical load capacity
- Ergonomic grip
- Wall mounting with stainless steel parallelepiped, in the same finish as the bar
- Designed for integration with accessories
- ABS end caps, in the same finish as the bar
- External finish with mechanical grinding, electrochemical treatment or epoxy-polyester powder

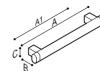
Colours and finishes

	WE DD N2			
Code	Dimensions [AxBxC] mm.	[A1] mm.	Net weight	Price €
Finishes WE, DD				
G19UAS03 xx	529x63x40	457	1,41 kg.	193,40
Finishes N2				
G19UAS03 xx	529x63x40	457	1,41 kg.	186,18

Special finishes available on request

J	Hook to fit on bar [WxDxH] 277x167x155 mm. Hook C2 End cap C1 WE DD	F19AKS03 xx € 35,00		L-shaped towel holder to fit on bar [WxDxH] 297x12x110 mm. Arm C2 End cop C1 WE DD	F19AMS01 xx €49,00
6	Shelf to fit on bar [WxDxH] 277x167x155 mm. Shelf W3 L8 End cop C1 WE DD	F19ANS02 xx €75,00 W3 €108,97 L8	J	Toilet roll holder to fit on bar [WxDxH] 157x12x121 mm. Arm C2 End cop C1 WE DD	F19AGS01 xx €39,50
P	Container to rest on bar [WxDxH] 230x90x100 mm. BB BF DD WE	F19A0S01 xx € 63,26		Shelf to rest on bar [WxDxH] 277x167x155 mm.	F19ANS03 xx €41,01 W3 €73,66 L8
	Narrow shelf to fit on bar [WxDxH] 460x95x275 mm. Shelf W3 L8 End cop C1 WE DD	F19ANS01 €135,00 W3 €175,00 L8		Hanger to fit on bar [WxDxH] 392x25x214 mm. Hanger 18 End cap C1 WE DD	F19AKS02 xx €138,05
4	Help button to fit on bar	M73NGE02 xx € 200,00		U-shaped towel holder to fit on bar [WxDxH] 466x12x110 mm. Arm C2 End cap C1 WE DD	F19AMS02 xx €78,60






Straight safety grab bar made of tubular - oval section -, fitted with wall attachments, all made of AISI304 stainless steel, with ABS end caps. The bar is tested to hold up to 150 kg and its shape guarantees an ergonomic grip.

- AISI 304 stainless steel tubular body, 1.5 mm thick
- 150 kg vertical load capacity
- Ergonomic grip
- Wall mounting with stainless steel parallelepiped, in the same finish as the bar
- Designed for integration with accessories
- ABS end caps, in the same finish as the bar
- External finish with mechanical grinding, electrochemical treatment or epoxy-polyester powder

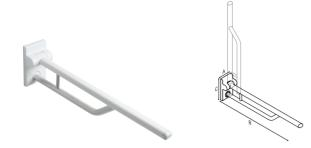
Colours and finishes

WE DD N2			
	[4]		D : 0
Dimensions [AxBxC] mm.	[A1] mm.	Net weight	Price €
681x63x40	610	1,60 kg.	205,29
833x63x40	762	1,80 kg.	216,73
884x63x40	813	1,85 kg.	222,61
986x63x40	914	2,00 kg.	230,33
1138x63x40	1067	2,20 kg.	242,22
681x63x40	610	1,60 kg.	195,19
833x63x40	762	1,80 kg.	204,13
884x63x40	813	1,85 kg.	207,13
986x63x40	914	2,00 kg.	213,07
1138x63x40	1067	2,20 kg.	222,07
	Dimensions [AxBxC] mm. 681×63×40 833×63×40 884×63×40 986×63×40 1138×63×40 681×63×40 833×63×40 833×63×40 884×63×40 986×63×40	Dimensions [AxBxC] mm. [A1] mm. 681x63x40 610 833x63x40 762 884x63x40 813 986x63x40 914 1138x63x40 1067 681x63x40 610 833x63x40 967 884x63x40 813 986x63x40 914 986x63x40 914	Dimensions [AxBxC] mm. [A1] mm. Net weight 681x63x40 610 1,60 kg. 833x63x40 762 1,80 kg. 884x63x40 813 1,85 kg. 986x63x40 914 2,00 kg. 1138x63x40 1067 2,20 kg. 681x63x40 610 1,60 kg. 833x63x40 762 1,80 kg. 884x63x40 813 1,85 kg. 986x63x40 914 2,00 kg.

Special finishes available on request



6



Folding and removable support. Consisting of an arm - section 40x25 mm, thickness 1.5 mm, with reinforcing support, AISI 304 stainless steel, - Ø26.9 mm. and thickness 1.5 mm. - and an aluminium plate system. The plate cover and pivot cylinder are made of ABS.

- AISI 304 tubular steel body, 1.5 mm thick
- Equipped with reinforcing support in AISI 304 tubular steel ø 26.9 mm.
- Aluminium fixing plate system
- Hinge fulcrum is equipped with a friction system to control bar tilting
- Removable item
- ABS plate cover to protect wall anchorage
- External finish with mechanical grinding, electrochemical treatment or epoxy-polyester powder

Colours and finis	38
Arm	WE DD N2
Reinforce arm	C2

Code	Dimensions [AxBxC] mm.	Net weight	Price €
G19JCS01 xx	109x600x194	2,40 kg.	420,00
G19JCS02 xx	109X700X194	2,52 kg.	438,66
G19JCS03 xx	109x850x194	2,64 kg.	450,25

Special finishes available on request







Folding and removable support. Consisting of an arm - section 40x25 mm, thickness 1.5 mm, with reinforcing support, AISI 304 stainless steel, - Ø26.9 mm. and thickness 1.5 mm. - and an aluminium plate system. The plate cover and pivot cylinder are made of ABS.

- AISI 304 tubular steel body, 1.5 mm thick
- Equipped with reinforcing support in AISI 304 tubular steel ø 26.9 mm.
- The arm is equipped with a roll paper holder
- Aluminium fixing plate system
- Hinge fulcrum is equipped with a friction system to control bar tilting
- Removable item
- ABS plate cover to protect wall anchorage
- External finish with mechanical grinding, electrochemical treatment or epoxy-polyester powder

Colours and finis	S
Arm	WE DD N2
Reinforce arm	C2

Code	Dimensions [AxBxC] mm.	Net weight	Price €
G19JCS11 xx	109x600x194	2,64 kg.	479 , 66
G19JCS12 xx	109x700x194	2,76 kg.	487,39
G19JCS13 xx	109x850x194	2,88 kg.	498,97

Special finishes available on request





Stool in technopolymer, with stainless steel AISI 304 leg structure and ABS feet.

• Stainless steel AISI 304 leg structure, 10 mm. diameter

• Large technopolymer seat, usable surface area 1200 cm²

380x326x450

G19UIS01 xx

Colours and finis Legs structure	hes C2		
Seat	WE DD BB BF		
Code	Dimensions [AxBxC] mm.	Net weight	Price €

Special finishes and 'single-colour' option available on request

8

3,8 kg.

320,00



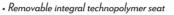


Folding shower seat made of technopolymer, equipped with an aluminium wall anchoring plate system.

- Integral seat made of technopolymer
- Useful seating area 1200 cm²
- Wall anchoring by means of an aluminium plate
- Clutch system for clamping movement control

Colours and finishes	3		
Plate	N1		
Seat	WE DD BB BF		
Code	Dimensions [AxBxC] mm.	Net weight	Price €
G19UHS01 xx	380x390x409	3,10 kg.	425,70

Folding and removable shower seat made of technopolymer, equipped with an aluminium wall-anchoring plate system consisting of a flange to be fixed to the wall and a plate integral with the seat that allows its removal.



- Useful seating area 1200 cm²
- Wall anchoring by means of an aluminium plate
- Clutch system for clamping movement control

Colours and finishe	S			
Plate	N1			
Seat	WE DD BB BF			
Code	Dimensions [AxBxC] mm.	Net	weight	Price €
G19UHS03 xx	380x400x409	3,5	50 kg.	550,00
		Anchor plate cover [WxDxH] 171x20x86,5 mm	F19JIS	502
		,	€62,	,45

Folding shower seat made of technopolymer, fitted with a floor support with adjustable feet. Wall anchorage is provided by an aluminium plate system

WE



Integral seat made of technopolymer

- Floor stand with passivated and satin-finished aluminium profile with adjustable feet
- Useful seating area 1200 cm²
 - Wall anchoring by means of an aluminium plate
- Clutch system for clamping movement control

Colours and finishe	S		
Plate and leg	N1		
Seat	WE DD BB BF		
Code	Dimensions [AxBxC] mm.	Net weight	Price €
G19UHS02 xx	380x390x769	4,00 kg.	568,23







Washbasin made of glazed sanitary ceramic, the article can be integrated with a galvanised steel frame with an epoxy-polyester finish.

- Wall-hung installation
- Fixings included
- Galvanised steel frame with powder-coated finish
- Tap hole in central position
- Basin centre on the plane
- Basin capacity 23.5 litres
- Basin fitted with overflow hole


Colours and finishes

Gloss		
	01 08 13	
Matte		
mutte	11 03 23	

Code	Dimensions [AxBxC] mm.	Net weight	Price €
Finishes 01			
0MN41651 xx	650x465x170	12,00 kg.	395,00
Finishes 08, 13, 11,	03, 23		
0MN41651 xx	650x465x170	12,00 kg.	575,00



Washbasin made of acrylic stone, the article must be completed with a steel structure for installation.



- Tap hole in central position
- Basin centre on the top plane
- Basin capacity 19 litres
- Basin without overflow hole

W3

Colours and finishes

Code		Net weight	Price €
B49CMM01 W3xx		8,25 kg.	965,00
Code	Dimensions [AxBxC] mm.	Net weight	Price €

Installation of the washbasin requires the use of a structure to be ordered separately





Washbasin made of glazed sanitary ceramic, the article can be integrated with a galvanised steel frame with an epoxy-polyester finish.

- Wall-hung installation
- Fixings included
- Galvanised steel frame with powder-coated finish
- Tap hole in central position
- Basin centre on the plane
- Basin capacity 23.5 litres
- Basin fitted with overflow hole

Colours and finishes

	160		
Gloss	01	08	13
Matte			
matte	11	03	23

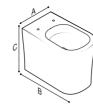
Code Dimensions [AxBxC] mm.		Net weight	Price €
Finishes 01			
OMN41101 xx	1000x465x170	22,00 kg.	595,00
Finishes 08, 13, 11,	03, 23		
OMN41101 xx	1000x465x170	22,00 kg.	865,00





More information on "pontegiulio.com"





Rimless floor-standing sanitary toilet, made of sanitary porcelain. Its shape and height from the floor make it comfortable and suitable for everyone, even people with mobility difficulties.

- Floor installation flush with the wall
- Flush drain system
- Rimless rim- 4.5/3.0 litre drain
- Fixing by means of silicone sealant
 Round shapes with seating surface and comfort height
- Backward-flowing siphon for integration with plastic fitting

Colours and finishe	S		
Gloss			
	01	08	13
Matte			
, idite	11	03	23

Code	Dimensions [AxBxC] mm.	Net weight	Price €
Finishes 01			
0MN1103R xx	370x600x450	31 kg.	595,00
Finishes 08, 13, 11,	03, 23		
0MN1103R xx	370x600x450	31 kg.	865,00

					C90MN ××
0	Straight drain connection 350 mm.	RASP011 €19,00		Thermoset seat with seat cover, soft-close	€ 115,00 01 € 275,00 08/23 € 275,00 11/03 € 275,00 13
Ĩ	Floor drain connection for floor-standing WC, adjustable from 60 to 100 mm.	RASCT21174 € 29,50	0	Offset drain connection adjustable from 230 to 180 mm.	RASP21920 € 75,00
Ŷ	Floor drain connection for floor-standing WC, adjustable from 130 to 200 mm.	RASCT21154 € 29,50	9	Floor drain connection for floor-standing toilet, adjustable from 100 to 120 mm.	RASCT21144 € 17,50
	Water inlet connection adjustable from 340 to 360 mm.	RAECC21106 €9,00	92	Floor drain connection for floor-standing toilet, adjustable from 160 to 360 mm.	RASCT21930 €112,50
0	Water inlet connection, adjustable from 350 a 325 mm.	RAECC21109 €29,50	•••	Water inlet connection, adjustable from 335 a 365 cm.	RAECC21108 € 29,50



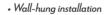


Floor-standing bidet made of sanitary porcelain. Its shape and height from the floor make it comfortable and suitable for everyone, even people with mobility difficulties.

- Floor installation flush with the wall
- Fixing by means of silicone sealant
- Round shapes with seating surface and comfort height

Colours and finishe	25		
Gloss	01 08 13		
Matte	11 03 23		
Code	Dimensions [AxBxC] mm.	Net weight	Price €
Finishes 01			
0MN2301 xx	370x600x450	28 kg.	595,00
Finishes 08, 13,	11, 03, 23		
0MN2301 xx	370x600x450	28 kg.	865,00

Rimless sanitary toilet, wall-hung, made of sanitary porcelain.



- Flush drain system
- Fastening elements supplied with product
- Rimless edge
 - Backward-flowing siphon for integration with plastic connection
 Drain with 4.5/3.0 litres

 - Concealed fastening system

Colour	s and finishes			
Gloss	01 08 13			
Matte	11 03 23			
Code	Dimensions [AxB>	C] mm.	Net weight	Price €
Finish	es 01			
OMN	L202R xx 370x550x430	0	24 kg.	495,00
Finish	es 08, 13, 11, 03, 23			
OMN	1202R xx 370x550x430	0	24 kg.	715,00
				C90MN ××
Water inlet connection	RAECC21106	Thermoset seat wi		115,00 01
adjustable from 340 to 360 mm.	€9,00	cover, soft-close		275,00 08/23
			€:	2 75,00 11/03
		01 08 13 03 23	11 €:	275,00 13
Water inlet connection adjustable from 350 to	RAECC21109	Water inlet connect adjustable from 33		C21108
325 mm.	€ 29,50	365 mm.		29,50





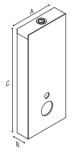


Wall-hung bidet made of sanitary porcelain.

- Wall–hung installation
- Tap hole in central position
- Concealed quick fastening system

Colours and finishe	2		
Gloss	01 08 13		
Matte	11 03 23		
Code	Dimensions [AxBxC] mm.	Net weight	Price €
Finishes 01			
0MN2201 xx	370×550×300	21 kg.	495,00
Finishes 08, 13, 1	11, 03, 23		
0MN2201 xx	370x550x300	21 kg.	715,00

-j



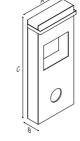
Sanitary toilet module with galvanised steel frame, equipped with stainless steel sides and top, the front panel is made of acrylic stone.

- Ready to install
- Compatible with all commercially available sanitary ware
- Self-supporting with internal galvanised sheet metal structure
- No building work required
- Useful in renovations and new constructions
- Suitable for wall-hung or floor-standing sanitary ware
- For installation in front of solid or drywall walls
- Brushed AISI430 stainless steel outer frames
- Acrylic stone front panels

Colours and finishes Sides N1 Front panel W3 DA

Code	Dimensions [AxBxC] mm.	Net weight	Price €
Finitura W3			
R39PBM08 xxXX	500X150X1200	20,50 kg.	900,55
Finitura DA			
R39PBM08 xxXX	500X150X1200	20,50 kg.	1562,39





Sanitary module for bidet with galvanised steel frame, equipped with stainless steel sides and top, the front panel is made of acrylic stone.

- Ready to install
- Compatible with all commercially available sanitary ware
- Self-supporting with internal galvanised sheet metal structure
- No building work required
- Useful in renovations and new constructions
 Suitable for wall-hung or floor-standing sanitary ware
 For installation in front of solid or drywall walls
- Brushed AISI430 stainless steel outer frames
- Acrylic stone front panels

Colours and finishes

Sides	10. The second se		
Jues	N1		
Front panel			
front panet	W3 DA		

Code	Dimensions [AxBxC] mm.	Net weight	Price €
Finishes W3			
R39PBM09 xxXX	500X150X1200	22,00 kg.	1102,80
Finishes DA			
R39PBM09 xxXX	500X150X1200	22,00 kg.	1784,86





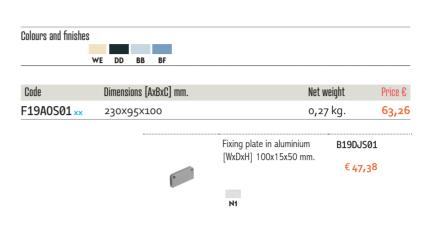
More information on "pontegiulio.com"

	c	Bathroom mirror made of glass with integrated f • Treated external edges with round polished edges • Article with aluminium frame around the entire rear • Integrated touch switch for lighting control • LED lighting system with front light • Class III electrical system	
	, ė	Colours and finishes WE	
000		CodeDimensions [AxBxC] mm.F19ATS01 xx650x20x850	Net weight Price € 6,70 kg. 478,20
		Bathroom mirror made of glass with integrated f profiles. • Treated external edges with round polished edges • Article with aluminium frame around the entire rear • Integrated touch switch for lighting control • LED lighting system with front, upward and downwa • Class III electrical system Colours and finishes we Dimensions [AxBxC] mm.	perimeter
		F19ATS02 xx 650x20x850	6,73 kg. 622,45
	c	Bathroom mirror made of glass with integrated f • Treated external edges with round polished edges • Article with aluminium frame around the entire rear • Integrated touch switch for lighting control • LED lighting system with front, upward and downwa • Can be integrated with modules: "Safety air system • Class III electrical system	perimeter rd light
	a a	Colours and finishes we Code Dimensions [AxBxC] mm. F19ATS03 xx 650x74x850	Net weight Price & 8,50 kg. 1187,50
	Control unit f system"		fety air system M73MXE02 xDxH] 250x190x60 mm. € 1100,00

MIRRORS AND LIGHTING

Container for straight grab bar of any size. Made of ABS

- Can be installed on any straight grab bar
- Freely positionable



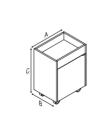
Coat hook with body made of AISI304 stainless steel pipe, and the end cap of acrylic acrylic stone or iroko wood.



Colours and finishes			
Body	WE DD N2		
End cap	W3 L8		
Code	Dimensions [AxBxC] mm.	Net weight	Price €
Finishes W3-C1, W	/3-DD, W3-WE		
F19AKS01 xx	50x48x60	0,12 kg.	29,40
Finishes L8-C1, L8	-DD, L8-WE		
F19AKS01 xx	50x48x60	o,o8 kg.	40,33

Storage unit made of edged laminate, equipped with swivel castors. The article has a 'tray' top and a compartment closed by a door.





Colours and finishes

	WL

DL

Code	Dimensions [AxBxC] mm.	Net weight	Price €
F19AIS01 xx	400x300x550	13,20 kg.	733,57

17

Single lever basin mixer, without tap hole. Round base.



Colours and finishes			
	WE C1		
Code	Dimensions [AxBxC] mm.	Net weight	Price €
Finishes C1			
H50GBS32 xx	48x48x175	o,90 kg.	277,32
Finishes WE			
H50GBS32 xx	48x48x175	o,90 kg.	374,52

Single-lever bidet mixer, without pop-up valve hole. Round base



Colours and finishes			
	WE C1		
	WE CI		
Code	Dimensions [AxBxC] mm.	Net weight	Price €
Finishes C1			
H50GBS33xx	48x48x142	o,75 kg.	277,32
Finishes WE			
H50GBS33xx	48x48x142	o,75 kg.	374,52





Concealed, wall-mounted shower mixer.



Colours and finishes			
	WE C1		
Code	Dimensions [AxBxC] mm.	Net weight	Price €
Finishes C1			
H50GBS34 xx	48x48x142	o,55 kg.	123,00
Finishes WE			
H50GBS34 xx	48x48x142	0,55 kg.	165,96

Inspectable brass overhead shower, Ø250 mm



Colours and finishes				
	WE C1			
Code	Dimensions [AxBxC] mm.	Net	weight	Price €
Finishes C1				
H50GNS01 xx	250x250x62	2,1	o kg.	477,60
Finishes WE				
H50GNS01 xx	250x250x62	2,1	o kg.	644,76
		Wall-mounted shower arm ø 22 mm.		IS02 xx
			€ 173	,28 WE
		WE C1	€128	3,40 (1



More information on "pontegiulio.com"



General Sales and Delivery Conditions

Ex-factory prices - V.A.T. excluded

- 1. ORDERS. The acceptance of the order will be always submitted to the approval of the vendor who can give written confirmation to the buyer.
- 2. DELIVERY. The delivery will be ex-factory at our factory-address in Corchiano, even if the final destination and the agreed conditions are different. Partial shipments are allowed. The safety of the goods will be at complete liability of the buyer even if the delivery term is agreed free destination.
- 3. SHIPMENT. The shipment freight has to be paid by the buyer so the shipments will be previously agreed with him. In case of damages, breakages or shortages of the goods, the buyer is obliged to notify it at our society by carrier as soon as the goods have been delivered. In this case the delivered goods will remain property of the vendor until receipt of payment.
- 4. DELIVERY TERMS. Delivery terms have to be considered indicative and in relation to the possibilities of the period. We do not assume any kind of liability for delays or for drawback of deliveries if due to facts and acts independent of our will.
- 5. PRICES. Prices can change without notice and can be replaced with prices effective at the period of the delivery of the goods, even if they refer to previous orders.
- 6. PAYMENT TERMS. Payments are valid only if effected and addressed to the social address of the firm and by regular quittance. Any other payment is at complete risk of the buyer. The payments not effected according to the agreed payment terms or if expired, give right to the society to stop the outstanding deliveries. If payment will be received on delay, the seller total amount to be paid, increased of the current interest rate equal to three points.
- 7. CLAIMS. In case of errors or defects of production, the buyer must present a claim sending it by registered letter within 8 days from the receipt of the invoice. In case the defects will be confirmed by the seller, the factory can either declass the items or can substitute the not saleable pieces. Any other liability neither indirect nor direct can be debited to our society. The contested goods do not give any right to suspend the payments.
- 8. SIZES AND COLOURS. The features of the items are indicated only for information and are subject to the tolerance due to the use. The produced items can be modified or eliminated from production without giving any kind of notice to the buyer.
- 9. RELEVANT COURT. Any controversy falls within the competence of the Viterbo (Italy) court.
- 10. The above-mentioned general sale terms will be considered entirely accepted by the buyer when he subscribes the order or when the pro-ducts are collected.





























More information on "pontegiulio.com"













Omnia Price List - Olympia 🖉 🔪



Olympia Ceramica s.r.l. Zona Industriale Loccalità Pantalone 35 01030 Corchiano (VT) - ITALY Telefono: +39 0761 573 392